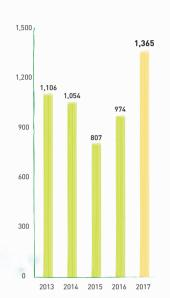
# **Financial Highlights**



# 7,882 7,718 7,000 6,716 6,716 6,000 4,000 3,000 2,000 1,000

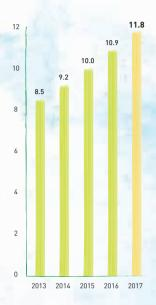
2013 2014 2015 2016 2017

# Profit Attributable to Shareholders of the Company (HK\$ Millions)

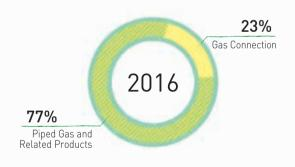


## Number of Customers (All Entities)

(Millions)



### Turnover Analysis





### Percentage of Gas Volume by Customer Mix (All Entities)

